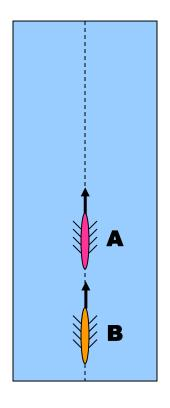


Reading Guide

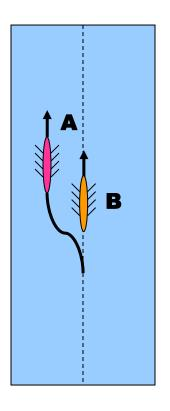
The ten standard situations how to use the dutch Regulations for Rowing in practise.

Situation 1 (no obstacles)



B is gaining on A.

No obstacles in the vicinity.



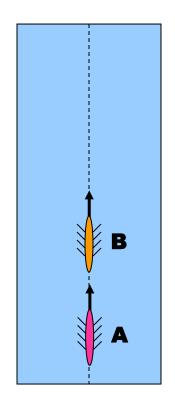
A must yield to B on time, so B can travel along ideal route undisturbed.

A is allowed to choose port- or starboard.

Uneasy water caused by A is not considered a hindrance for B.

Dotted line is ideal for B

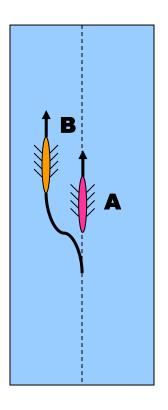
Situation 2 (Come back of crew A)



B took over A.

A is gaining on B.

No obstacles.



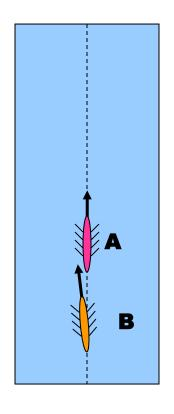
A is the faster boat.

B must yield to A on time, so A can travel along ideal route undisturbed.

B is allowed to choose port- or starboard.

Dotted line is ideal for B

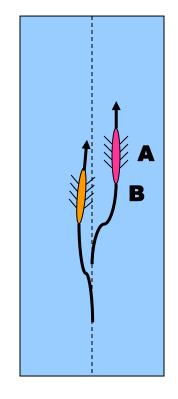
Situation 3 (B has a preference)



B is gaining on A.

B prefers to pass on the port side of A

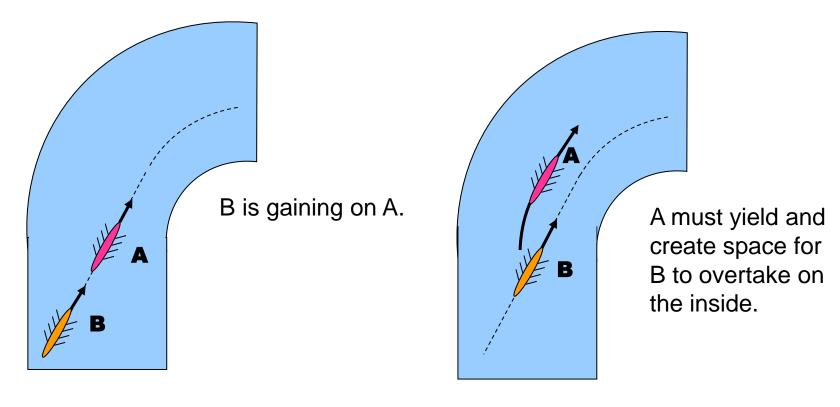
B is clearly indicating this to A!



A must yield to starboard and must ensure B does not have to prolong its trajectory unnecessary.

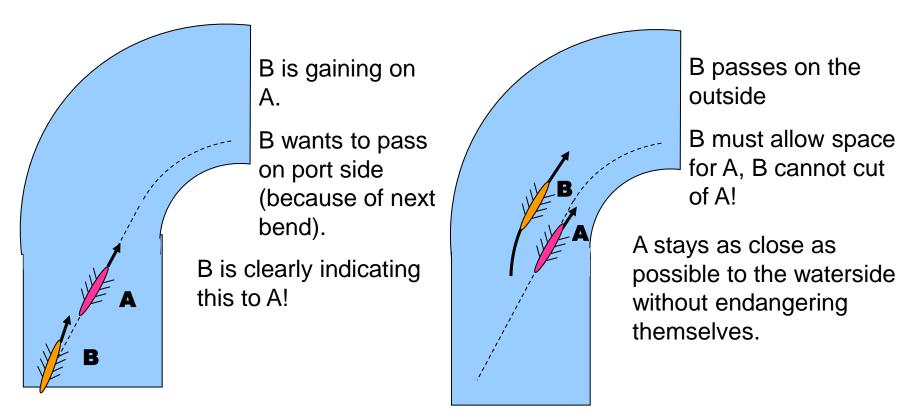
Dotted line is ideal for B

Situation 4 (a bend)



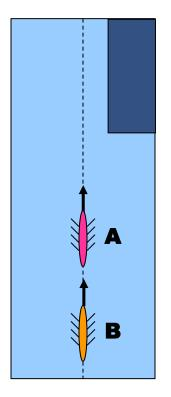
Dotted line is ideal for B

Situation 5 (a bend, B has a preference)

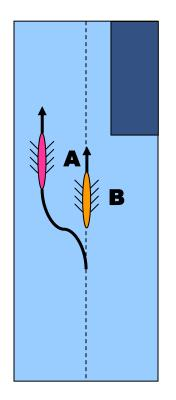


Dotted line is ideal for B

Situation 6 (obstacle)



B is gaining on A. An obstacle is coming.

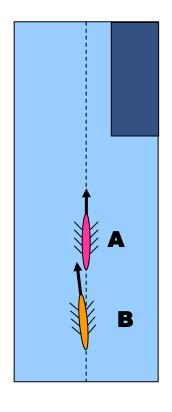


A must yield to B on time, so B can travel along ideal route undisturbed.

A must give way to portside(in this situation).

Dotted line is ideal for B

Situation 7 (obstacle, B has a preference)

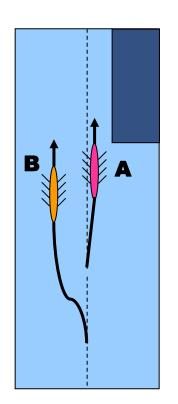


B is gaining on A

An obstacle is coming.

B prefers to pass along port side(for instance because of a coming bend)

B is clearly indicating this!



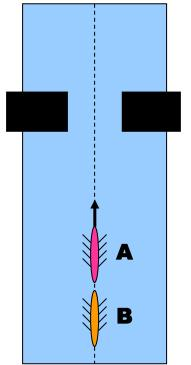
B must yield for A

B must allow enough space for A (No cutting of A!)

A stays as close as possible to the obstacle without endangering themselves.

Dotted line is ideal for B

Situation 8 (coming bridge)

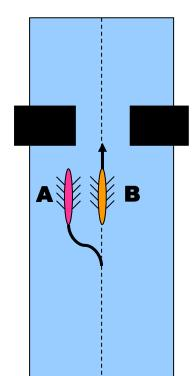


B is gaining on A.

A bridge is coming.

The bow of B is past the stern of A and the bridge is still far away.

A can yield without endangering themselves.



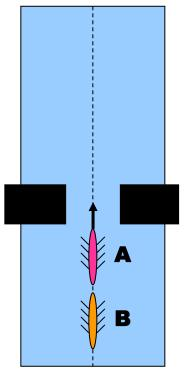
A must yield.

B can pas the bridge first.

A must wait or choose a different archway if possible.

Dotted line is ideal for B

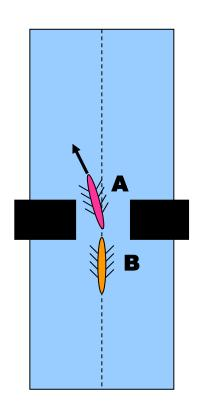
Situation 9 (A bridge is close)



B is gaining on A. A bridge is close.

The bow of B is past the stern of A and the bridge is close.

A cannot yield without endangering themselves.



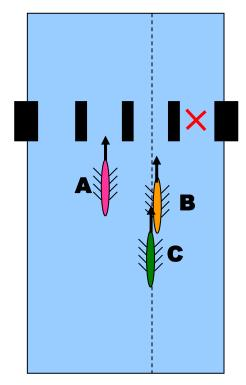
A cannot yield.

A passes the bridge first and immediately makes room for B after the bridge

A can pass under the bridge first or B must choose a different archway if possible.

Dotted line is ideal for B

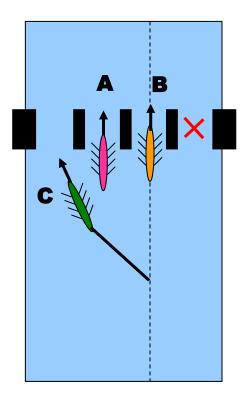
Situation 10 (several crews; several archways)



B is gaining on A, the bow of C is pasing the stern of B.

The bridge has 4 archways, one is restricted.

A and B cannot yield without endangering themselves.



C must choose between the archway furthest away or staying behind A or B.

It is never allowed to take the restricted archway!

Dotted line is ideal for C